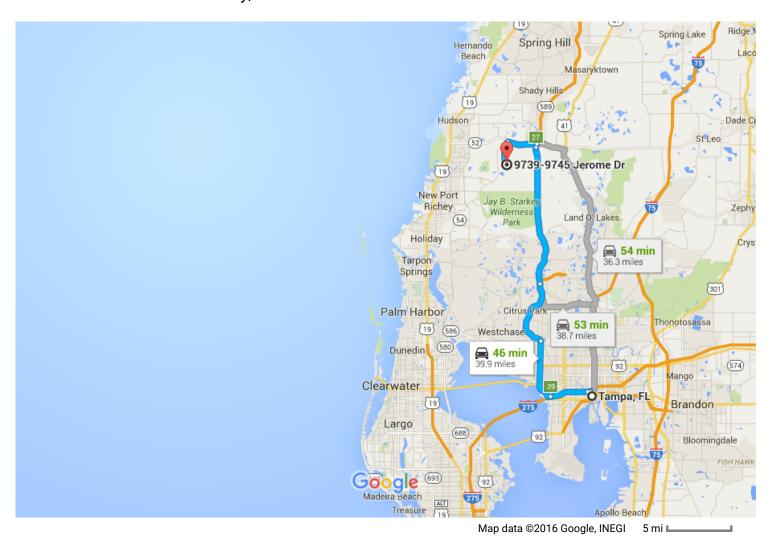


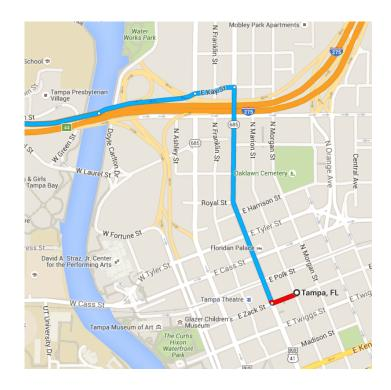
Tampa, FL to 9739-9745 Jerome Dr, New Port Drive 39.9 miles, 46 min Richey, FL 34654



## Tampa, FL

## Get on I-275 S from N Florida Ave

		3 min (0.9 m	ni)
1	1.	Head west on E Zack St toward N Marion St	
			322 ft
<b>L</b>	2.	Turn right onto N Florida Ave	02210
			0.5 mi
4	3.	Turn left onto E Kay St	
			479 ft
*	4.	Use the right 2 lanes to take the ramp onto I-275 S	., , , , ,
			0.2 mi



## Take FL-589 Toll N to FL-52 W in Pasco County. Take exit 27 from FL-589 Toll N

32 min (33.1 mi)

↑ 5. Merge onto I-275 S

4.0 mi

6. Use the right 2 lanes to take exit 39 to merge onto FL-589 Toll N/FL-60 W toward Tampa Airport/Clearwater

(1) Continue to follow FL-589 Toll N

A Partial toll road

 $\mathbf{\Lambda}$ 

Parts of this road are closed 9:00 PM - 6:00 AM

6.5 mi

7. Keep left to stay on FL-589 Toll N

▲ Toll road

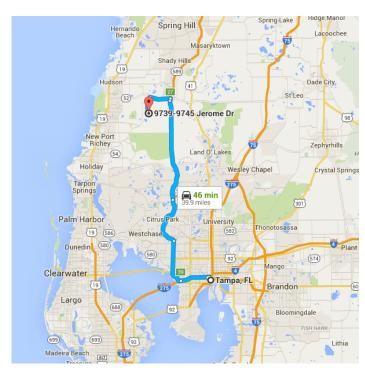
A

Parts of this road may be closed at certain times or days

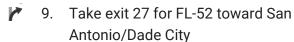
7.6 mi

8. Keep left at the fork to stay on FL-589 Toll

▲ Toll road



14.7 mi





0.3 mi

## Continue on FL-52 W. Take Lake Dr to Jerome Dr

- 11 min (6.0 mi)

10. Use the left 2 lanes to turn left onto FL-52 W

A	Partial	tol	roa
	i aitiai	COI	1100

11. Turn left onto Key Lime Dr

\_\_\_\_\_ 0.7 mi

12. Turn left onto Oconee Blvd

→ 13. Turn right onto Lake Dr

------ 1.7 mi

**1** 14. Turn left onto Midvale Ave

\_\_\_\_\_ 279 ft

15. Turn right at the 1st cross street onto Poplar St

**1** 16. Turn left onto Jerome Dr

Destination will be on the left

0.2 mi

